
## CURVED MILLING · ARCHED MILLING & Special forms with kurvenlinfix®




**"kurvenlinfix"** is the new screw-on curved rail for MDF and Chipboard for the quick manufacture of models. Normal commercially obtainable screws 4 x 30 can be used for fixing. **"kurvenlinfix"** consists of a **highly elastic plastic,** which is both tough and flexible. This high-quality material can be **tied in knots without any problems** 




without losing its **flexible quality.** You just screw on the curved rail on the edge of given line and mill the contour on the **guiding ring** with a **router** or a **spindle moulder**.





You can mill **super fast, safely** and **cleanly** almost any **desired shape** with **"kurvenlinfix"**, regardless whether **circular arcs, segmental arcs, composite arcs** or **tail curves.** The area of application for **"kurvenlinfix"** is myriad. The curved rail is also suitable for narrow diagonal milling. You simply span both sides with two curved rails. If you are milling on a guide ring on a



spindle moulder, the **hands are in a safe distance** behind the curved rail. On one-sided visible parts **"kurvenlinfix"** is screwed directly onto the workpiece for instance wall side pieces for staircases.



## kurvenlinfix®